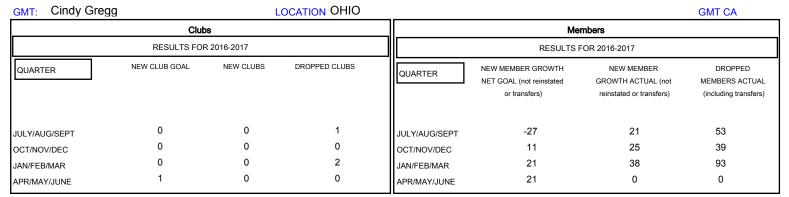
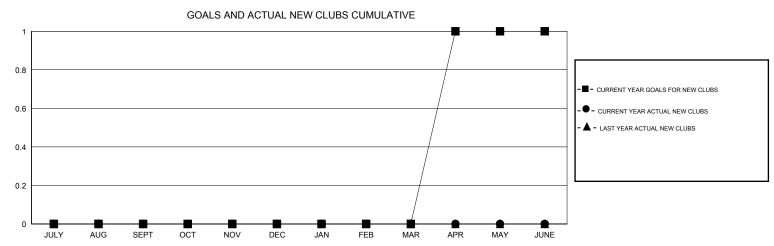


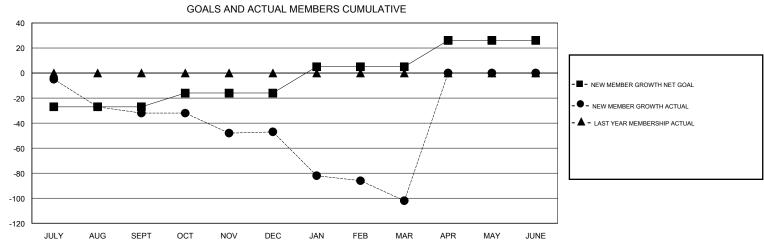
MONTHLY MEMBERSHIP PROGRESS REPORT

District 13 OH4

Results as of: 3/31/2017







| DROPPED CLUBS: 3 DROPPED MEMBERS | | 31 CLUBS OF 65 ADDED 1 OR MORE NEW MEMBERS | GENDER DISTRIBU MALE FEMALE | 1,140 (70.33%) 481 (29.67%) | |
|-----------------------------------|-----------|--|------------------------------------|--------------------------------|-----|
| DECEASED | 25 | CLICK HERE FOR CUMULATIVE | TOTAL FAMILY UNIT MEMBERS | | 272 |
| CLUB CANCELLED OTHER | 34 127 | MEMBERSHIP DATA | FAMILY MEMBERS PAYING HALF 1: DUES | | 139 |
| TOTAL | 186 | | | | |